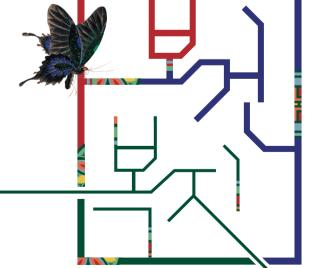
# Korea Institute for Health and Social Affairs

한 국 보 건 사 회 연 구 원





Tel +82-44-287-8000 Fax +82-44-287-8052 www.kihasa.re.kr Sejong national research complex, 370, Sicheong-daero, Sejong-si, 30147, Korea







#### CONTENTS

04 President's Message 06 History 08 Vision & Management Goals 10 Our Culture & Organization

12 Core Research Areas 28 International Cooperation 30 Library 32 Publications 34 Online Services 36 Micro Data

President's Message



Towards a happier society
With reliable research

KIHASA will open the door to sustainable social security

In the 45 years since its founding, the Korea Institute for Health and Social Affairs (KIHASA) has expanded its research reach to meet the changing needs of the times.

As today's megatrend of aging population and low fertility is potentially dampening the vitality of the economy and is damaging to sustained financing of social welfare, the need is more urgent than ever to develop policy instruments to address these challenges. Throughout the years of Korea's compressed industrialization, the priority was in economic growth, while much less attention was given to the question of how to meet people's welfare needs in the rapidly changing socio-demographic context.

Over the years, the National Basic Livelihood Security has provided income support for Koreans living in poverty. Social insurance schemes have been introduced and expanded. A wide array of social services have been instituted and augmented to promote the quality of life of Koreans. All this, however, falls short of keeping pace with the rapid pace of changes in population and family structure. Demands for health and social welfare are diverse and springing up across our society, calling for moving away from the current fragmented approaches to an integrated, client-oriented welfare system. Also, as the economy is downshifting as it is to a low-growth gear, it is all the more important that these programs are planned and delivered in an efficient manner.

Despite having spent more in social security than in any other area of public expenditures in the process of its unification, Germany, a quarter-century on, is still seen as leaving much to be desired in the way of social integration. This attests to the importance of social protection in preparing for reunification. Korea is going all out to turn its future reunification into an opportunity. As a way of taking part in this effort, KIHASA strives to develop a social protection system that integrates and coordinates various programs.

KIHASA will keep committing its research capacity to the development and assessment of health and welfare policies, to forward-looking expenditure projections, and to the development of a welfare model that best reflects Korea's unique circumstances and needs. Thank you.

Sangho Kim President, Korea Institute for Health and Social Affairs

Saylo Ki

06 + 07History

Since its founding in 1971, KIHASA has been taking the lead in research and development in the country's health and welfare policies. Sturdier and more dynamic than ever, KIHASA moves on forward in the decades to come.

• Jong Kwan Hong

inaugurated as 2nd President

- Korea Health Development Institute (KHDI) founded
- Presented a basic framework of national health policy
- Hyung Jong Park inaugurated as 1st President of KHDI

 Young Hae Yoo inaugurated as 2nd President of KHDI





1976

1979

#### 1971 1974

- Korea Institute for Family Planning (KIFP) founded
- Led national research on population and family planning
- Youn Keun Cha inaugurated as



1976

 Dae Woo Han inaugurated as 3rd President KIFP

• Taek II Kim inaugurated as 4th President KIFP

1978



#### 1981

Ò

- Korea Institute for Population and Health (KIPH) founded with the merger of KIFP and KHDI
- Charted policy directions for population programs, health and social welfare
- Chan Moo Park inaugurated as 1st President of KIPH

#### 1987

- Kyung Shik Chang inaugurated as 2nd President of KIPH
- Dal Hyun Chi inaugurated as 3rd President of KIPH

#### 1989

- KIPH renamed as Korea Institute for Health and Social Affairs (KIHASA)
- Established itself as a key player in research in health and welfare policies

# 1993

• Sung Woo Lee inaugurated as 4th President of KIHASA

#### 2005

- Yong Moon Kim inaugurated as 8th President of KIHASA
- Established 1st Basic Plan for Low Fertility and Aging Society

#### 2003

 Established Steering Committee for Public Elder Care Provision

#### 2002

- Soon II Bark inaugurated as 7th President of KIHASA
- Established Planning Committee for Child Care Development

2000

#### 1999

- Transferred to the Office of State Affairs Coordination
- Established Planning Committee for Promoting Quality of Life



#### 1998

- Established Steering Committee for Health Insurance Integration
- Kyung Bae Chung inaugurated as 6th President of KIHASA
- Established Steering Committee for Social Insurance Integration

#### 1997

2014

- Established Planning Committee for National Pension Improvement
- Ha Cheona Yeon inaugurated as 5th President of KIHASA

1994



#### 2006

• Established Research Center for Low Fertility and Aging Society

2007

0

 Established Center for Health and Social Statistics

- 2008
- Yong Ha Kim inaugurated as 9th President of KIHASA
- 2009
- Established Center for Comprehensive Research on Low Fertility
- Provided new standards for increasing national minimum benefits

#### 2011

- Yong Ha Kim inaugurated as 10th President of KIHASA
- Established Planning Committee for the Improvement of Poverty Reduction Policy
- Led the making of 2nd Basic Plan for Low Fertility and Aging Society
- Led the making of Comprehensive Plan for National Health Promotion 2020

# 2012

- Byong Ho Tchoe inaugurated as 11th President of KIHASA
- Moved to Sejong City • Planned ways to strengthen
  - health insurance benefit coverage • Provided the research basis
  - for pension reforms and for policies on low fertility and population aging
- Sang Ho Kim inaugurated as 12th President of KIHASA



Vision & Management Goals

# KIHASA, a research hub that leads health and social policy development

KIHASA is built on the belief that robust research evidence will lead to better policy decisions and performance and, in turn, to improved living standards. Thus, KIHASA's two-fold mission: providing empirical and analytical bases for short- to long-term policymaking and facilitating the public understanding of policy issues concerning their health and welfare.



Leading policy research on health and welfare

- Developing and augmenting research capabilities
- Paving a sustainable path to health and welfare policies for Korea
- Leading mid- to long-term health and welfare planning



- Establishing a social security policy assessment system
- Raising rational public awareness of welfare through education and publicity
- Strengthening policy dialogue channels with relevant authorities
- Disseminating the outcomes of user-oriented research

Innovating managerial practices to strengthen research capabilities

- Establishing creative management through innovation
- Adopting principle-based and efficient organization management
- Strengthening the institute's role in response to social demands



Our Culture & Organization




# The sense of quality runs deep in us.

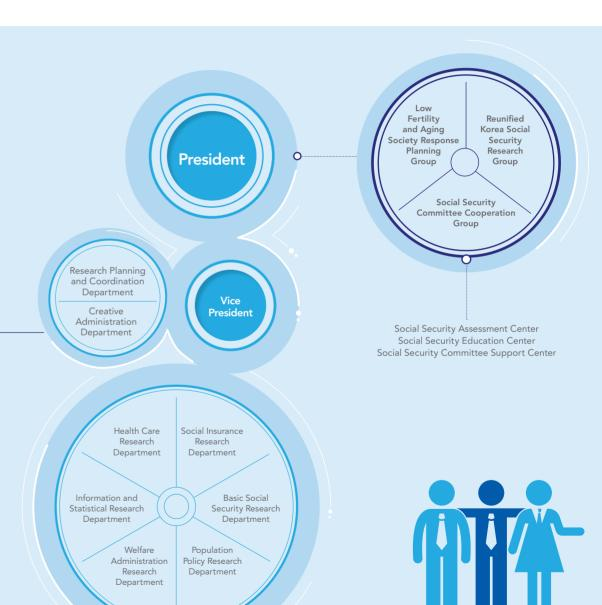
Being otherwise is unthinkable, as our work is exclusively about the various aspects of people's quality of life. KIHASA has in place an inclusive process for ensuring the quality of every project it undertakes. The process starts even before the birth of a project and lasts until it culminates in publication. Stepwise peer reviews that involve both in-house and external reviewers are a defining facet of KIHASA's quality-oriented culture where all its researchers consider evidence and analytic rigor de rigueur in every research project they carry out.

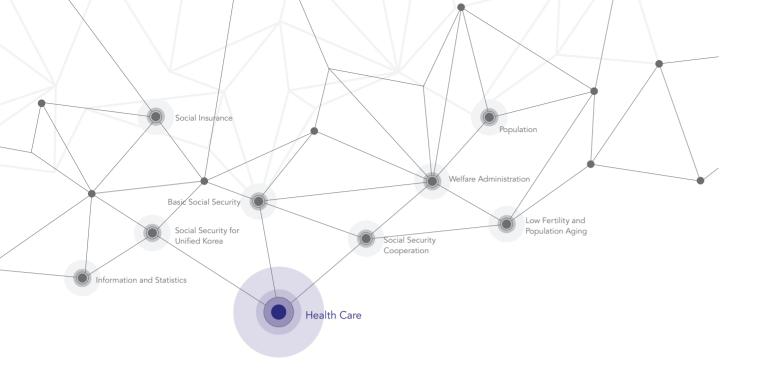
# In our teamwork, another common fiber that runs through KIHASA, fresh ideas bud, blend, and burgeon into rounded-out outcomes.

KIHASA researchers come from a wide breadth of disciplinary backgrounds, from economics and social welfare and from public health to statistics.

Formed on a project basis and as needed, each team here is less a showcase for individual researchers to go through their paces than a venue for collaboration toward an aggregate goal. In our cooperative teamwork, we listen to, learn from, and spur each other.







# **Health Care**

#### | Core Research Areas |

Health care reform

Health care policy assessment

Health service delivery system

Management of health care resources

Public health crisis and public safety

Public health care

Health promotion and health equity

Psychosocial health promotion

Food and drug policies

International health

Health industry

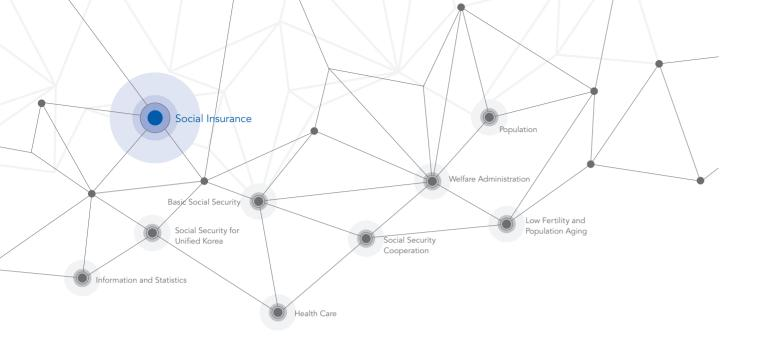
Health service provision and utilization

#### Health care for all

KIHASA delves into how the current health care system should be improved to efficiently meet the various health needs of the people. This involves looking into ways to improve both the qualitative aspects of the current health care system and to facilitate integrated delivery of health services.



Name	Position	Research Areas	E-mail
Sang Young LEE	Senior Research fellow	Health Policy, Health Economics, Health Promotion, Mental Health	yslee@kihasa.re.kr
Nami HWANG	Senior Research fellow	Health Security, Maternal and Child Health Policy Development and Evaluation, Health Care System for Unified Korea	nami@kihasa.re.kr
Nam-Soon KIM	Research Fellow	Health Policy, Evidence-Based Healthcare, Quality of Medicine, Health Impact of Climate Change	artemine@kihasa.re.kr
Jeong Seon KIM	Research Fellow	Food Policy, Food Safety Policy, Health Impact Assessment	kjs0416@kihasa.re.kr
Sylvia PARK	Research Fellow	Pharmaceutical Policy, Pharmaceutical Industry, Health Policy, Health Security	spark@kihasa.re.kr
Mee Kyung SUH	Research Fellow	Health Education, Health Promotion, Health Activities for the Aged	kyungsm@kihasa.re.kr
Jae Hee SEO	Research Fellow	Evaluation of Health Policy, Improvement of Health Care Delivery System, Publicness of Hospital	seojh@kihasa.re.kr
Youngho OH	Research Fellow	Health Policy, Health Workforce Policy, Healthcare Resources Policy, Hospital Policy	ohyho@kihasa.re.kr
Young-Ho JUNG	Research Fellow	Health Economics, Health Promotion, Analysis of Medical Expenditure	yhjung@kihasa.re.kr
Eun Jin CHOI	Research Fellow	Health Impact Assessment, Health Promotion, Health Education	eunjin@kihasa.re.kr
Jeong Soo CHOI	Research Fellow	Public Health, Maternal & Child Health, Health Policy Evaluation	jsoo@kihasa.re.kr
Sukja KO	Associate Research Fellow	Health Economics, Health Policy	kosukja@kihasa.re.kr
Daejung KIM	Associate Research Fellow	Health Economics, Industrial Organization, Regulation, Health Policy	kimdj07@kihasa.re.kr
Dongjin KIM	Associate Research Fellow	Health Promotion, Health Equity, Health Impact Assessment	djkim@kihasa.re.kr
Eun-Ja PARK	Associate Research Fellow	Social Pharmacy, Pharmacoepidemiology	ejpark@kihasa.re.kr
Kang-Jae YUN	Associate Research Fellow	Health Care Policy, Korean Medicine Policy, Public Medical Policy	kjyun@kihasa.re.kr
Suehyung LEE	Associate Research Fellow	Health Geography, Climate Change and Health, Health Inequity, Primary Health Care	sue1st@kihasa.re.kr
Jina JUN	Associate Research Fellow	Mental Health, Women's Health, Health Disparity	jjun81@kihasa.re.kr



# Social Insurance

#### | Core Research Areas |

Assessment of and improvement strategies for the National Health Insurance

Rational pricing approach to increasing the sustainability of the National Health Insurance

National Health Insurance service and reimbursement

National health expenditure and the efficiency of the National Health Insurance

Promotion of people's perceived quality of health care

Social security finances

Analysis of the socioeconomic impact of social security finances

Long-term projection models for social security

Development of National Pension models

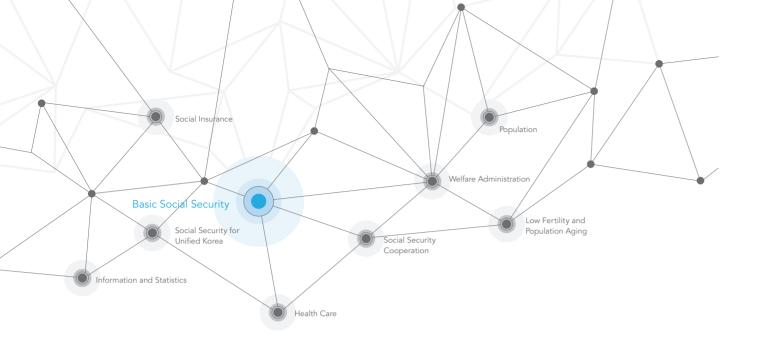
Establishment of CGE models for analysis of policy performance

# For healthy life, for happy old age

Social Insurance is about helping people prepare for various social risks including, to mention just a couple, old age and illness. At KIHASA, we set ourselves to make the country's public pension schemes and health insurance efficient and without gaps



Name	Position	Research Areas	E-mail
Young Seok SHIN	Senior Research Fellow	Health Insurance, Medical Benefit, Social Finance, Basic Security	ysshin@kihasa.re.kr
Jongwook WON	Senior Research Fellow	National Pension System, Pension Fund Management, Governance	wonjw@kihasa.re.kr
Hee Chung KANG	Research Fellow	Healthcare Policy, Quality of Healthcare	kanghj71@kihasa.re.kr
Jin Soo KIM	Research Fellow	Health Economics, National Health Insurance	econ123@kihasa.re.kr
Sang-Ho NAM	Research Fellow	Income/Asset Distribution, CGE Modeling, Economic Fluctuations	johnnam@kihasa.re.kr
Hyunwoung SHIN	Research Fellow	Health Insurance, Medical Benefit, Health Policy	shinhw@kihasa.re.kr
Suk-Myung YUN	Research Fellow	Pension, Old Age Income Security, Public Finance	smy1985@kihasa.re.kr
Jayee KO	Associate Research Fellow	Social Budget Analysis, Income Distribution, Taxation, Micro-Simulation Modeling	jayeeko@kihasa.re.kr
Hyeyoun BAEK	Associate Research Fellow	Public-Private Pension, Financial Projection, Actuarial Valuation and Analysis	hybaek@kihasa.re.kr
Jeongwoo SHIN	Associate Research Fellow	Health Accounts, Health Financing, Health Policy	shinje@kihasa.re.kr
Hwa-Yeon SHIN	Associate Research Fellow	Public Pension Actuarial Valuation, Public Pension Policy, Long-Term Projection of Social Expenditure, Income Protection for the Disabled	shinhy@kihasa.re.kr
Dokyung HWANG	Associate Research Fellow	National Health Insurance Policy, Medicaid & Medicare Policy	dk9911@kihasa.re.kr



# **Basic Social Security**

#### | Core Research Areas |

National Basic Living Security

Public assistance programs

Support programs for promoting the self-reliance of low-income groups

Life course-based, demographic-specific poverty prevention programs

Poverty and income distribution

Korea Welfare Panel data

Development of a Korea-specific welfare model

Cross-national comparison of social security programs

Promotion of the public understanding of social welfare and reduction of social conflicts through education

Proactive research on a unified social security for a unified Korea

Social integration

Virtuous cycle of growth and distribution

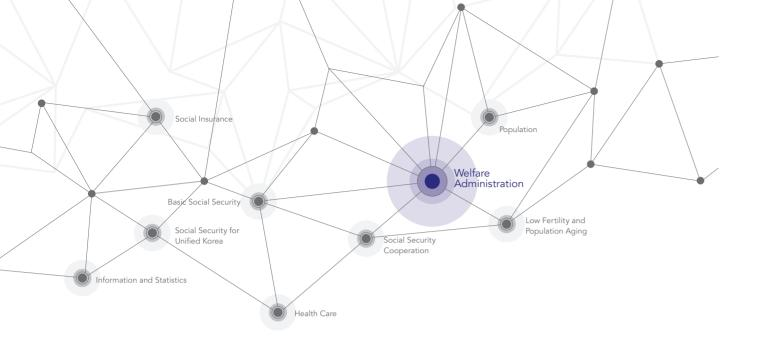
Case studies on foreign responses to new poverty trends including youth poverty

# Sturdy social safety nets

KIHASA's research concern in basic social security is how policy interventions should be implemented to protect Koreans from the risk of poverty. With this in mind, KIHASA makes it its business to find ways to improve Korea's social safety nets: public assistance programs and other services that are designed to help socially vulnerable groups climb out of poverty and become self-reliant.



Name	Position	Research Areas	E-mail
Megon KIM	Senior Research Fellow	Social Assistance, Poverty, Income Distribution, Income Security	kmegon@kihasa.re.kr
Shin-Wook KANG	Research Fellow	Poverty Policy, Income Distribution, Social Cohesion	kangsw@kihasa.re.kr
Taewan KIM	Research Fellow	Poverty, Social Policy(Public Assistance, Rural Welfare, Artist Welfare)	taewan@kihasa.re.kr
Dae-Myung NO	Research Fellow	Social Assistance, Welfare to Work Policies, Social Economy	dmno@kihasa.re.kr
Eugene YEO	Research Fellow	Social Assistance, Poverty, Income Distribution, Social Cohesion	eugene@kihasa.re.kr
Taejin LEE	Research Fellow	Housing Welfare, Homeless Policy, Society Security Indicators, Ida(Individual Develpment Account)	ginihome@kihasa.re.kr
Hyon-Joo LEE	Research Fellow	Poverty, Social Assistance, Management for Social Policy, Community Building	hjlee@kihasa.re.kr
Seokpyo HONG	Research Fellow	Social Safety Nets, Welfare GNP, Health Insurance, Medical Aid	seokp@kihasa.re.kr
Moonkil KIM	Associate Research Fellow	Poverty, Inequality, Aging, Social Insurance	jcwood71@kihasa.re.kr
Hyeon-Kyeong KIM	Associate Research Fellow	Working Poor, Income Distribution	hkkim@kihasa.re.kr
Wan-Sub LIM	Associate Research Fellow	Poverty, Social Policy, Effectiveness Evaluation	eqlys@kihasa.re.kr
Eun Hee JOUNG	Associate Research Fellow	Child Welfare, Poverty, Basic Security, Working Poor	ehjoung@kihasa.re.kr
Haesik JUNG	Associate Research Fellow	Welfare Policy, Social Cohesion, Income Security, Pension Scheme	hsjung2013@kihasa.re.kr



# Welfare Administration

#### | Core Research Areas |

Public and private welfare services delivery systems

Role division between the central government and local governments in delivering social protection

Community-level social protection indicators

Assessment of local governments' progress in delivering social protection programs

Planning of community-based social protection

Public-private cooperation in social welfare delivery

Employment of social welfare workforce

Delivery, provision, and governance of social services

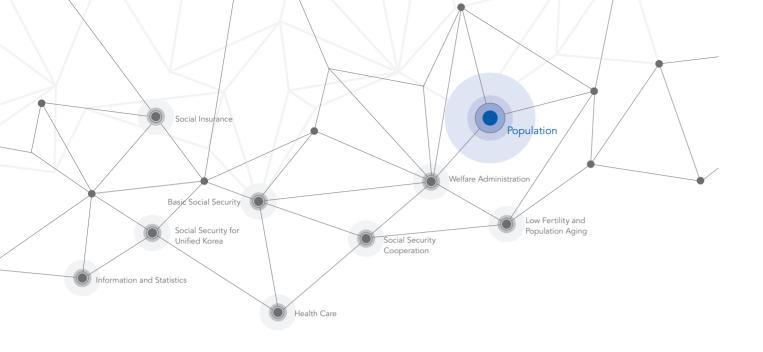
Promotion of social economy

#### Life course-tailored social services

We at KIHASA look into a wide range of social issues, carrying out policy assessments, program evaluations, and research studies concerning social services for underprivileged children, families, and the disabled. We do our utmost to make social services more responsive to the changing social service needs of Koreans in this era of low fertility and population aging.



Name	Position	Research Areas	E-mail
Hyekyu KANG	Research Fellow	Social Welfare Delivery System, Public Welfare Administration, Social Service Policy	hyekyu@kihasa.re.kr
Sekyung PARK	Research Fellow	Social Service Policy, Child Welfare, Familiy Policy	parks@kihasa.re.kr
Cheol-Seon LEE	Research Fellow	Social Service Industry, Company and Empolyment	cslee@kihasa.re.kr
Hongwon CHUNG	Research Fellow	Income Maintenance Policy, Public Welfare Administration, Social Welfare Delivery System	chunghw@kihasa.re.kr
Young Jin HAM	Research Fellow	Social Welfare Administration, Welfare Delivery Process, Regional Welfare System	bestham@kihasa.re.kr



# **Population**

#### | Core Research Areas |

Mid- and long-term national population policies

Population and household projections

Estimation of stable optimum population

Population statics and dynamics

Family formation and breakup

Survey and analysis of fertility

Family policy and its assessment

Survey and analysis concerning aging society

Establishment and assessment of policies on aging society

Status and assessment of long-term care  $% \label{eq:care_eq} % \label{eq:care_eq} % \label{eq:care_eq} % \label{eq:care_eq}$ 

 ${\it Establishment and assessment of policy on children}$ 

Protection of child rights

Establishment and assessment of welfare policy on the disabled

Promotion of the self-reliance and rights of the disabled

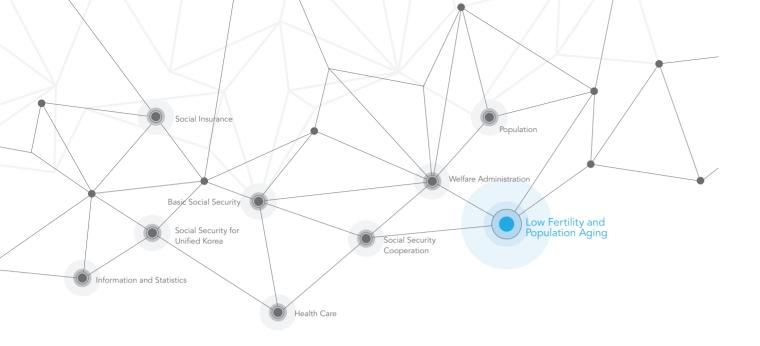
# Understanding the implications of demographic changes

KIHASA's research on population is multifaceted and multilayered, looking into how demographic changes affect work, family and social networks.

Based on our rigorous analysis of the relationship between demographic changes and various social phenomena, we develop a wide array of social welfare policy options and life course approaches to social policies.



Name	Position	Research Areas	E-mail
Yong Chan BYUN	Senior Research Fellow	Welfare for the Persons with Disabilities, Vocational Rehabilitation	byc@kihasa.re.kr
Kyunghee CHUNG	Senior Research Fellow	Elderly Welfare, Family Studies, Population Aging, Long-Term Care Policies	khlc@kihasa.re.kr
Meesook KIM	Research Fellow	Child Welfare Policies, Child Safety Policy	mskim@kihasa.re.kr
Seonghee KIM	Research Fellow	Public Policies for People with Disabilities, Vocational Rehabilitation, Studies for Elders with Disabilities	shkim@kihasa.re.kr
Yukyung KIM	Research Fellow	Multi-Cultural Family, Unmarried Mother, Single Parent, Adoption, Institution Evaluation	kyk@kihasa.re.kr
Duk SUNWOO	Research Fellow	Long-Term Care Policy, Health & Welfare Policy for the Elderly, Population Aging	duksw@kihasa.re.kr
Yoon-Jeong SHIN	Research Fellow	Low Fertility, Family, Gender, Childcare	yjshin@kihasa.re.kr
Younghee OH	Research Fellow	Elderly Welfare, Population Policy	oyh@kihasa.re.kr
Haebong WOO	Research Fellow	Population Analysis, Income Maintenance Policy	haebongwoo@kihasa.re.ki
Yunkyung LEE	Research Fellow	Elderly Welfare, Social Welfare Policy, Long-Term Care Policy	yklee@kihasa.re.kr
Bogcheon CHOI	Research Fellow	Disability Policy, Family Supports & Services, Advocacy, Case Management	splbc@kihasa.re.kr
Kyeongrae KIM	Associate Research Fellow	Policy for Aged Society, Welfare for the Aged	krk777@kihasa.re.kr
Jeong-Hee RYU	Associate Research Fellow	Child Poverty, Child Welfare Policy, Asain Social Policy	jeongheeryu@kihasa.re.kr
Sungho CHO	Associate Research Fellow	Labor Economics, Home Economics, Applied Micro Economics	sungho-cho@kihasa.re.k
Namhui HWANG	Associate Research Fellow	Generational Equity, Welfare for Older Persons, Social Participation for Older Persons	nhui@kihasa.re.kr
Ju Hee HWANG	Associate Research Fellow	Public Policies for People with Disabilities, Vocational Rehabilitation, Elders with Disabilities	hwangju@kihasa.re.kr



# Low Fertility and Population Aging

#### I Core Research Areas I

National strategies for responding to low fertility and population aging

Development of improved policy options in response to population aging and low fertility

Strategies for improving socioeconomic structure in response to population aging and low fertility

Research support for the Presidential Committee on Low Fertility and Population Aging

Research support in the making of local-level policies on low fertility and population aging

Assessment of policy on low fertility and aging population

Education of the public on low fertility and population aging

Management of the Forum on Low Fertility and Population Aging

International comparison of population issues

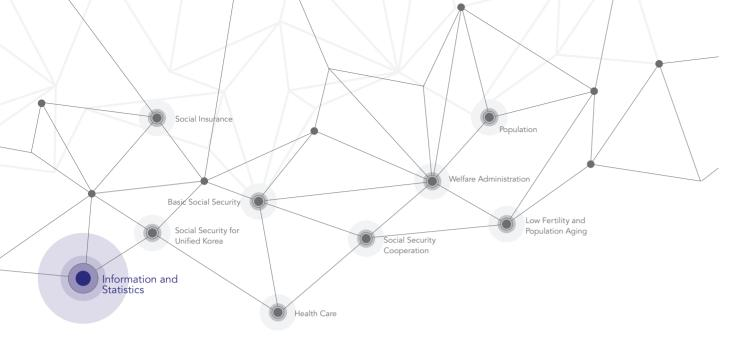
International joint research and symposiums on policy responses to low fertility and population aging

# Development of a sustainable future

Policy responses to population aging and low fertility should rest on research efforts of various disciplines functioning together. KIHASA researchers explore the socioeconomic impact of low fertility and population aging, with a view to assisting in the making of policies that are effective in surmounting difficulties stemming from low fertility and population aging.



Name	Position	Research Areas	E-mail
Samsik LEE	Senior Research Fellow	Population Analysis, Population Policy Development, Multiculturalism, North Korea Studies	lss@kihasa.re.kr
Eunna KANG	a KANG Associate Research Fellow Social Welfare Policy, Community Welfare, Gerontology, Long-Term Care		silverna@kihasa.re.kr
Eunjung KIM	Associate Research Fellow	Family Consumption, Low Fertility, Family Policy	kim880@kihasa.re.kr
Jong Seo PARK	Associate Research Fellow	Women's Labor Force Participation, Family Policy, Work and Life Balance Policy	parkjs@kihasa.re.kr
Soo-Jung BYOUN	Associate Research Fellow	Family Welfare, Multiculturalism, Social Welfare Policy	byoun1@kihasa.re.kr
Sang-Lim LEE	Associate Research Fellow	Demography, Lowest-Low Fertility, Population Aging, Population Health, International Migration	sllee@kihasa.re.kr
So Young LEE	Associate Research Fellow	Social Policy, (Maternal and Child) Health Policy, Disparity in Health	sylanne@kihasa.re.kr
Moonhee SUH	Visiting Research Fellow	Early Childhood Education and Care	suhmh54@kihasa.re.kr



# Information and Statistics

#### | Core Research Areas |

Efficient conduct of surveys and data management

Strengthening of capabilities for statistics production

Establishment of a system of statistics on welfare finance and social security

Production of statistics for the OECD, the WHO, and the UN

Collection and management of health and welfare data on North Korea

Statistical analysis for health and welfare policies

Big data analysis of health and welfare issues

Development of public services concerning in-house generated statistics

Regular analysis of health and welfare trends

Data linkage strategies

Development of systems for the provision of various types of information

IT-based health and welfare information infrastructures

Establishment of user-tailored database system

Convergence of big data and IoT technologies with policy analysis

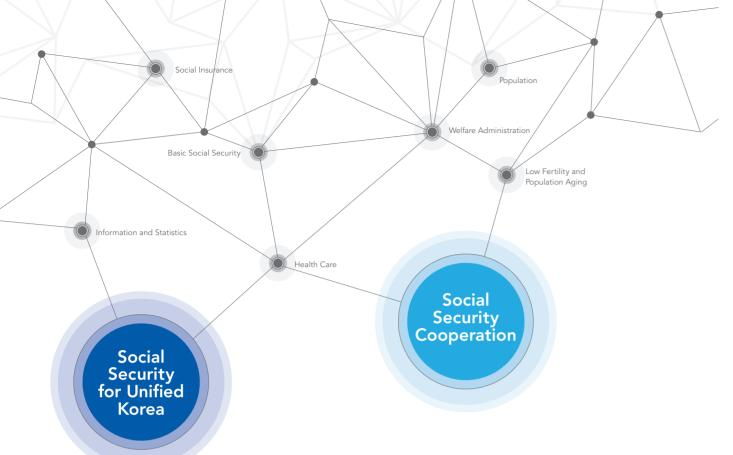
Health and welfare data linkage

## Accurate, high-quality statistics and indicators

KIHASA produces highly reliable statistics and indicators on people's health and welfare, and delivers them to the government, decision-makers, the academia, international organizations, and the public. In our effort to improve the management of health and welfare statistics, we work with various research groups from home and abroad. We manage panel surveys and other surveys in an integrated manner so as to raise the quality of both surveys and research. In addition, it actively supports, with its wide-ranging databases, not only in-house projects, but also those conducted by outside researchers and organizations.



Name	Position	Research Areas	E-mail
Gyeong Hoan GHO	Research Fellow	Welfare Finace, Welfare Management(Welfare Govenance), Estimate of OECD SOCX	khgho@kihasa.re.kr
Tae Min SONG	Research Fellow	Big Data, U-Health, Health & Welfare Statistics	tmsong@kihasa.re.kr
Young Chul CHUNG	Research Fellow	Health & Welfare Information Stretegy Planning, Health & Welfare Personal Information Protection	cyc@kihasa.re.kr
Hyun Soo CHOI	Research Fellow	Social Welfare Policy, Tax-Benefit, Poverty & Inequality, Social Security Information System	ppiji@kihasa.re.kr
Mi Ae OH	Associate Research Fellow	Big Data, Data Linkage, Statistics for Social Policy	miaeoh@kihasa.re.kr



#### | Core Research Areas |

Plans for materializing a unified social security system for both Koreas

Unified social security models and their budgets

Comparison of social security in South and North Koreas

Social security systems in transition economies

Support for exchanges in the area of social security

Building database on North Korea's social security

Management of the Forum on Unified Social Security

#### | Core Research Areas |

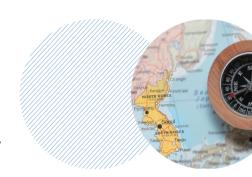
Development of models for assessing social security programs

Establishing database for the assessment of social security programs

Research support for the development of Social Security Committee agenda items

### Social Security for Unified Korea

The reunification of South and North Koreas will require not only an politico-economic unification, but also the inner unification of people in the two Koreas. KIHASA is committed to making a unified social security system - the best policy tool we can think of for achieving the inner unification - come true in a way that forms a foundation for the prosperity of both Koreas.



#### | Research Staff |

Name	Position	Research Areas	E-mail
Chulsoo LEE Research Fellow		Unified Social Security, North Korea Social Welfare, South-North Korea Social Welfare System	cslee1028@kihasa.re.kr

## **Social Security Cooperation**

The assessments that KIHASA researchers undertake of the performance of social security policies are keyed to helping minimize duplications in social protection programs and contributing to the making of policies that are intended to improve the health and well-being of Koreans. We strive to improve the understanding of the public of policies concerning health and social welfare.



Name	Position	Research Areas	E-mail
Yun Seob OH	Research Fellow	Social Policy, Social Policy Evaluation, Health Economics	ohyunse ob@kihasa.re.kr
Gun-Chun RYU	Research Fellow	Economic Evaluation, Social Security System for Unified Korea, Health Economics and Policy, Social Expenditure and Finance, Welfare Technology	gchryu@kihasa.re.kr

28 + 29International Cooperation

In a world going global, KIHASA has actively forged research partnerships and worked with many research organizations and academic institutions around the world.



#### **United States**


- East-West Center, Honolulu Hawaii
- Population Research Center at The University of Texas at Austin(PRC)
- National Opinion Research Center(NORC), University of Chicago
- UCLA California Center for Population Research(CCPR)
- ISSR Data Archive, University of California at Los Angeles
- UCLA Center for Health Policy Research(UCLA CHPR)
- Oregon State University
- Center for the Economics and Demography of aging at University of California at Berkeley(UCB)
- Center for Korean Studies at University of Hawaii at Manoa
- University of Utah
- RAND Corporation

#### Europe

- University of Oxford
- Nordic Center for Welfare and Social Issues, Nordic Council of Ministers



- School of Nursing, Yanbian University
- National Institute of Public Health of Japan
- Institute of Population Research, Peking University
- China Health Economics Institute
- Policy Research Center, Ministry of Civil Affairs of the People's Republic of China
- Institute of Korean Peninsula Studies, Yanbian University
- Institute for Population and Social Research, Mahidol University in Thailand
- National Institute of Population and Social Security Research/NIPSSR
- National University of Singapore Faculty of Arts and Social Sciences
- Urban Research Plaza, Osaka City University



KIHASA's library holds a large collection of professional publications and academic journals on health care, social welfare, social security, and population. It maintains some 60,000 volumes of monographs, research papers, dissertations, and conference proceedings, and a collection of 750 periodicals and hundreds of CD-ROM titles. The library maintains a mobile web-based system that provides access to information resources, and an open access repository that collects research publications for global use and permanent archiving. The library is open to anyone seeking information from its holdings and resources.



For more information, visit our electronic library (library.kihasa.re.kr), mobile web library (m-library.kihasa.re.kr), and open access repository (repository.kihasa.re.kr). For appointment and help, email us at library@kihasa.re.kr or call us at 044-287-8127

KIHASA produces hundreds of publications yearly in a variety of formats. They cover the gamut of social policy issues that require consideration and solutions.

#### **Research Reports**

<Research Reports> serve as a contribution to the state of knowledge. Their forte is that they are theoretically grounded and methodologically rigorous.

#### **Policy Reports**

Intended to contribute to informed decision making, <Policy Reports> explore current policy issues and provide analyses and solutions that are highly specific to the needs of policymakers.

#### **Working Papers**

Slim in form and pithy in substance, <Working Papers> highlight the development and key findings of work in progress.

#### Health and Welfare, Issue & Focus

<Health and Welfare, Issue & Focus> is a weekly bulletin that briefs readers on current issues in health and social welfare.

#### Health and Welfare Forum

<Health and Welfare Forum> is a monthly designed to share with readers the latest findings from KIHASA's current research projects.

#### Health and Social Welfare Review

<Health and Social Welfare Review>, an academic quarterly, is open to submissions written in English.







Policy Reports



Working Papers



Health and Welfare, Issue & Focus



Health and Welfare Forum



Health and Social Welfare Review



Online Services

The websites we run at KIHASA, each loaded with information galore, are go-to knowledge storehouses for visitors of various interests in health and welfare issues.



#### Korea Institute for Health and Social Affairs

(http://www.kihasa.re.kr)

The KIHASA website provides access to the full text of KIHASA publications.



Korea Welfare Panel (http://www.koweps.re.kr)

The Korea Welfare Panel Website is loaded with a wide range of resources including sampling techniques, questionnaires and databases concerning various surveys on the living conditions of different socioeconomic groups and their welfare needs.



Korea Health Panel (http://www.khp.re.kr)

The Korea Health Panel website provides a wealth of information in health expenditures, the dynamics of health care allocation, health surveys and their sampling methods, and related research findings.



Health Impact Assessment Information System (http://hia.kihasa.re.kr)

The Health Impact Assessment website provides upto-date information in pdf and e-book formats on relevant cases home and abroad.

Website visitors can receive weekly KIHASA Webzine and monthly KIHASA e-Newsletter by signing up to join the KIHASA's mailing list through our website.

KIHASA conducts various surveys to produce basic statistics in the areas of health care, social welfare and population. The collected micro-data are provided to individual outside researchers for various research purposes.

Survey Name	Years Conducted
Survey of the Living Conditions of the Elderly in Korea	2014, 2011, 2008, 2004, 1998, 1994
Survey of Patients	2013, 2012, 2011, 2010, 2008, 2005, 2002, 1999, 1996
National Survey of Multicultural Families	2009
National Survey of Fertility and Family Health and Welfare	2012, 2009, 2006, 2003, 2000, 1997, 1994, 1991
National Survey of Marriage and Childbirth Rate	2012, 2009, 2005
Survey of the Living Conditions of the Elderly	2009
Survey of the Living Conditions and Welfare Needs of the Middle-aged	2010
Survey of the Living Conditions of Disabled People	2014, 2011, 2008, 2005, 2000
Survey of Infant Mortality	2007~2008
Survey of the Living Conditions of the Near-Poor	2007, 2004
Survey of the State of Self-Reliance Projects	2004, 2003, 2002
Survey of the Needs of the Elderly for Long-Term Care	2001
Comprehensive Survey of Children	2013
Survey of the Welfare Needs of the Self-Employed	2012









Survey of Patients

Survey of the Living Conditions of the Near-Poor

Survey of Welfare Panel





National Survey of Fertility and Family Health and Welfare

Survey of the Living Conditions of the Elderly in Korea



Since 2008



Jilice 2003

National Survey of Marriage and Childbirth Rate


Survey of Medical Panel

Survey of the Living Conditions of Disabled People

# Location Map



Tel +82-44-287-8000 Fax +82-44-287-8052 www.kihasa.re.kr Sejong national research complex, 370, Sicheong-daero, Sejong-si, 30147, Korea



Korea Institute for Health and Social Affairs